

Overview

Focus Question

Why do sea turtles strand? What can be done to protect sea turtles from stranding?

Activity Synopsis

The students will learn what it means when an animal strands. They will learn why sea turtles strand by analyzing stranding reports and they will identify natural and human-induced causes of strandings. They will also learn ways they can help protect sea turtles.

Time Frame

60 minutes

Objectives

The learner will be able to:

- Explain what happens when a sea turtle strands
- Identify causes of sea turtle strandings
- Determine if strandings are natural or human-induced
- Understand a sea turtle stranding report
- Identify ways they can help protect sea turtles

Student Key Terms

- Endangered species
- Epibiont load
- Reptile
- Stranding
- Sea turtle
- Threatened species

Teacher Key Terms

- Carapace
- Cold-blooded
- Plastron
- South Carolina Department of Natural Resources

Standards

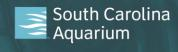
South Carolina College- and Career-Ready Science Standards 2021

Biology: B-LS2-2, B-LS2-7, B-LS4-5, B-LS4-6

* Bold standards are the main standards addressed in this activity

Biology Performance Expectations

B-LS2-2 Use mathematical representations to support and revise explanations based on evidence about factors affecting biodiversity and populations in ecosystems of different scales.



B-LS2-7 Design, evaluate, and refine a solution for reducing the impacts of human activities on biodiversity and ecosystem health. B-LS4-5 Evaluate the evidence supporting claims that changes in environmental conditions may result in (1) increases in the number of individuals of some species, (2) the emergence of new species over time, and (3) the extinction of other species. B-LS4-6 Create or revise a simulation to test a solution to mitigate adverse impacts of human activity on biodiversity.

Next Generation Science Standards (NGSS)

HS-LS2-2, HS-LS2-6, HS-LS2-7, HS-LS4-5 HS-ESS3-6

Cross Curricular Standards

South Carolina College and Career Standards for ELA

Inquiry (I) – 2.1 Writing (W) – 1.1, 2.1, 3.1 Communication (C) – 1.1, 1.2, 1.6, 3.2, 5.2, 5.3

Background

Key Points

Key Points will give you the main information you should know to teach the activity.

- An animal stranding is when the animal swims or floats into shore and becomes stuck in shallow water.
- **Sea turtles** become stranded for many different reasons. Some of the reasons are human-induced, such as boat strikes, and some are natural such as shark attacks.
- Data is taken at the site of a stranding and put into a sea turtle stranding report
- When a stranded sea turtle is found, **South Carolina Department of Natural Resources** is called to come out to the scene. Then, the turtle is brought to the South Carolina Aquarium's sea turtle hospital.
- The sea turtles will remain in the hospital until they are healthy enough to be released back into the wild.
- All sea turtles are listed as either threatened or endangered by the Endangered Species Act.
 Sea turtles are an integral part of the ocean's food chains and they need to be protected around the world in order to save their populations.
- The South Carolina Aquarium Sea Turtle Care Center was created in order to put healthy sea turtles back into the ocean so that they can contribute to sea turtle populations.

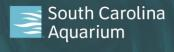
Detailed Information

Detailed Information gives more in-depth background to increase your knowledge, in case you want to expand the activity or you are asked detailed questions by students.

Sea Turtles are **reptiles**. They have a top shell called the **carapace** and a bottom shell called the **plastron**. Sea turtles have a shell for protection, but they cannot pull their limbs inside. Along with their shell, their large size helps protect them from most predators once they are adults. The front legs are flippers shaped and help to propel the turtle in the water. The back legs are used mainly as rudders for steering.

Like all reptiles, sea turtles are air breathers, lay leathery shelled eggs and are **cold-blooded**. They can be found throughout the world and are listed as **threatened** or **endangered species** internationally.

There are 7 species of sea turtles in the world. The 7 species are Flatback, Green, Hawksbill, Kemp's Ridley, Leatherback, Loggerhead and Olive Ridley sea turtles (http://www.cccturtle.org/seaturtleinformation.php?page=species world). The four species found in



South Carolina are the Loggerhead, Kemp's Ridley, Green and Leatherback. US Atlantic Ocean sea turtles species live their entire lives in the ocean except when they are developing in the egg and when females come on shore to lay their eggs.

Stranding Events in South Carolina

Sea turtles have been known to strand, which means they swim or float into shallow water and become stuck. Once a sea turtle hatches from its nest as a baby, if it is a female, it should not return to a beach until it is time to lay a nest. If it is a male, it will never return to the beach. He will stay out in the ocean. It is abnormal for a sea turtle to return to the land if it is not nesting. Therefore, when a sea turtle strands it most likely means that something is wrong with the sea turtle.

When a sea turtle is found stranded on the beach, the **South Carolina Department of Natural Resources** (SCDNR) is called. If you ever find a stranded turtle, call 1-800-922-5431. When a SCDNR person arrives on the scene they fill out a stranding report. This is a data sheet where all of the information about the turtle is documented. The important pieces of information to gather are the species of sea turtle, the approximate age, if it is tagged, and the extent of the injuries or condition. It is also very important to document where the sea turtle stranded and the type of activity that is occurring. For instance, are a large number of people fishing or boating?

Sometimes a sea turtle is found on the beach already deceased. Whether a turtle is found dead or alive, DNR should be notified immediately. Injured turtles will be taken to the South Carolina Aquarium Sea Turtle Care Center for rehabilitation and hopefully a release back to the ocean. The Sea Turtle Care Center has 2 main areas; the Sea Turtle Hospital and Sea Turtle Recovery. The Sea Turtle Hospital is located in the Aquarium's basement and is the home for most new and critical patients. Sea Turtle Recovery is located on the first floor and includes the patients who are in recovery and can be viewed using a one way window by Aquarium visitors.

Patients at the South Carolina Aquarium

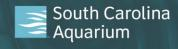
When a sea turtle comes to the Sea Turtle Care Center it is examined by a veterinarian and the sea turtle biologists. Treatments begin immediately. Blood samples are taken and fluids are given. If needed a newly admitted sea turtles are soaked in freshwater to kill any organisms living on them. This is called the **epibiont load**. The amount and type of organism living on a sea turtle can provide information. A sea turtle that is densely covered in organisms has been lethargic. It has not moved very much so many organisms were able to settle on it. The freshwater does not harm sea turtles, but it kills the organisms living on the sea turtles. All of the organisms will then be picked off of the sea turtle. When a sea turtle's condition improves, it is moved into a saltwater tank.

A sea turtle is released when it has a good appetite, a normal weight, and healthy blood work. The hospital's goal is to return healthy sea turtles back to the ocean and learn as much as possible about the issues sea turtles face in order to inform the public and help sea turtles species around the world. The shortest length of time a turtle would stay in the hospital is 3 months. The longest so far is over 2 years. Since all species of sea turtles are either threatened or endangered, it is important to return healthy turtles to existing populations so that they may help grow populations of sea turtles.

Primary Stranding Causes

There are many different reasons that a sea turtle becomes stranded and the South Carolina Aquarium organizes them into 10 primary stranding causes. Once admitted and diagnosed, it may be found that a turtle has many problems, but these are the main primary causes.

- 1) Debilitated Turtle Syndrome
- 2) Boat Strike
- 3) Fisheries Interaction incidental
- 4) Entanglement passive gear
- 5) Local Cold Stun
- 6) Transferred Cold Stun



- 7) Predator Attack
- 8) Buoyancy Disorder
- 9) No Apparent Injuries
- 10) Other
- 1) Debilitated turtle syndrome (DTS) is when a turtle is very lethargic and underweight with low blood glucose. In short, a very sick turtle. The cause(s) of debilitated turtle syndrome has not been determined. These turtles are typically covered in epibionts and depending on how long they've been sick, extremely malnourished. At this time we are unable to say whether this is a natural condition or caused by human influence.
- 2) Boat strikes are the number one cause of strandings in South Carolina. Sea turtles are air breathers so as they surface to breathe, can sometimes get struck by a boat or boat propeller. If a turtle is floating on the surface for another reason (floaters syndrome, DTS,...) they become more susceptible to boat strikes. Boat strikes are more numerous in the summer due to more people enjoying the water and also because turtles come closer to shore during nesting season.
- 3) Sea turtles are sometimes caught by fishermen in South Carolina, which is one type of incidental fisheries interaction. It is highly illegal to possess a sea turtle because they are federally protected animals, but it does happen on accident that they are caught hook and line. Most occurrences in South Carolina are from juvenile Kemp's Ridley or Green Sea Turtles. Sometimes the hook is easy to get out of the mouth or throat, but other times it is swallowed. Those turtles will require surgery to reach the hook. Another type of incidental fishery interaction is a turtle getting stuck in a net. Shrimp boats are required by law to have a Turtle Excluder Device (TED). The TED allows the turtle to get free of the shrimp net. If a turtle does not escape it could drown, so keeping close watch is important.
- 4) Sea turtles can get entangled in passive gear. Passive gear is any fishery item that is loose in the water and not monitored by a person. Examples are abandoned crab pots, fishing line that has been cut and is floating through the water or old rope in the water. All marine animals are susceptible to entanglements. Once entangled, an animal's movement to escape will usually just make the situation worse.
- 5) Sea turtles are cold blooded which means that their internal temperature is going to match the temperature of their surroundings. If a turtle is found in water below 60 degrees, it will become cold stunned and unable to move because the muscles are too cold. Cold stunned turtles who remain in cold water too long will often times get pneumonia. Exposure to extreme low air or water temperatures can also cause frostbite. Cold stunned patients found in South Carolina would be called local cold stun.
- 6) Sea turtles who are cold stunned in other locations are often brought to the South Carolina Aquarium for rehabilitation. These are called transferred cold stuns. The South Carolina Aquarium partners with other aquarium's and rehab centers across the country. When a large cold stun event occurs, it is common for turtles to be spread out among many facilities so all turtles get the care they need without the burden being placed on just one organization. The most common transfers to the South Carolina Aquarium come from the New England area.
- 7) Sea turtles can also succumb to predator attacks. These attacks could be inflicted by sharks, stingrays or birds. As adults, sea turtles are large, but can still be preyed upon by large sharks. As hatchlings and juveniles, many marine creatures can prey on them including birds and fish. Stingrays have been known to use their barb on a sea turtle, but most cases have come from stingrays and sea turtles being caught in a net together.
- 8) Buoyancy disorder in sea turtles in the inability to control their place in the water causing them to float. This disorder is usually used synonymously with floater syndrome. It can be caused by a myriad of different reasons such as boat strikes, lung trauma, gas in the gastrointestinal (GI) tract and impaction.
- 9) A sea turtle can sometimes be found with no apparent injury on first glance. In cases like this, observation and testing will help determine the cause of stranding.

South Carolina Aquarium

9-12 Sea Turtle Strandings Activity

10) Sea turtle strandings listed as "other" can include many different problems and issues, but none common enough to put in its own category. Examples are trismus (lock jaw), brevetoxicosis (red tide poisoning), Necrotic Ulcerative Disease (dead skin), metabolic bone disease (issues with bones), fibropapillomatosis (skin tumors) and pulmonary bulla (air space in lung).

Conservation

Sea turtles have been in existence for 65-145 million years according to fossil records. Today, they face many natural and human induced threats throughout their life. Strandings are not the only threats to sea turtles. They have many obstacles to overcome even before they hatch from the eggs. This is a breakdown of some sea turtle threats:

Eggs:

- Natural threats to eggs include predators (fire ants, raccoons, domestic cats and dogs and ghost crabs), vegetation (roots smother eggs) and storms (high tides washing over nests).
- Human threats to eggs include poachers, vandalism, beach nourishment and dredging.

Hatchlings:

- Natural threats to hatchlings include predators (ghost crabs, raccoons, fire ants, birds and fish), disease and weather.
- Human threats to hatchlings on the beach include poachers, beach obstacles (sand castles, holes and beach litter) and beach
 front lights (can confuse hatchlings to go in opposite direction of the ocean)
 Human threats to hatchlings in the sea include fishing gear, litter and boats.

Juveniles:

- Natural threats to juveniles include predators such as large fish and diseases such as fibropapillomatosis (skin tumors), internal parasites (heavy loads of flatworms), external parasites (heavy loads of leeches, barnacles, worms or algae).
- Human threats to juveniles include litter, boats and fishing gear (fishing line, ropes, nets and crab traps).

Adults:

- Natural threats to adults include predators such as shark and diseases such as fibropapillomatosis (skin tumors), internal parasites (heavy loads of flatworms) and external parasites (heavy loads of leeches, barnacles, worms or algae).
- Human threats to adults include litter, boats and fishing gear.

Some people may wonder why it is so important to protect sea turtles. Sea turtles, just like all living things have their place in the ocean ecosystem. Without a balance of animal populations through food chains, communities and ecosystems could become unbalanced. People around the world rely on the ocean for food, oxygen, the earth's climate and medicines.

About 16% of the world's food comes from the ocean. This might not seem like a large percentage, but it equals about 200 billion pounds each year. It is thought that about 90% of the world's oxygen is produced by the phytoplankton of the ocean. This is important because all living things need oxygen to breath. The ocean also plays a huge role in the climate of the earth. The ocean collects and mixes carbon dioxide, heat and water which in turn will control the climate patterns around the world. Researchers are always discovering more about the living things in the ocean. New discoveries could lead to medical breakthroughs in cures for diseases and medicines.

Sea turtles are known as keystone species, a species that if removed could cause dramatic changes to the community. An example of this is the leatherback sea turtle and jellyfish keystone species interaction. Fishermen have noticed an increase in jellyfish populations in the Atlantic Ocean. Jellyfish feed on fish larva. With more jellies there is less fish growing to adult size and therefore less fish for

South Carolina Aquarium

9-12 Sea Turtle Strandings Activity

fisherman to catch. The reason is most likely because of the dramatic decrease in the leatherback sea turtle populations. Leatherback sea turtles eat jellies and without them the jelly populations are increasing. The main cause of the decrease in leatherback sea turtle population is from being caught in fishing nets. It's a cycle that went on for so long that without drastic changes could mean an end to many fishing industries.

Many efforts are being done to protect sea turtles around the world. Protecting sea turtles must include the protection of the beaches as well as the ocean. Sea turtles are federally protected by the Endangered Species Act.

The following list of some things that can be done to protect sea turtles:

- 1. Never touch a sea turtle if you see one in the wild (this is illegal).
- 2. Call your local Department of Natural Resources (DNR) if you find an injured or stranded sea turtle
 - o South Carolina DNR (800) 922-5431
- 3. Turn off beach front lights during nesting season (May-Oct.)
- 4. Fill in sand holes on the beach during nesting season
- 5. Knock down sand castles at the end of the day during nesting season
- 6. Don't let your dog dig in the sand dunes (this is illegal)
- 7. Don't walk on sand dunes (this is illegal)
- 8. Use canvas bags instead of plastic to reduce trash
- 9. Don't litter
- 10. Use caution when boating and always watch out for turtles
- 11. If you catch a turtle while fishing, call DNR
- 12. Fisherman must use Turtle Excluder Devices (TED's) on all fishing/shrimping nets so turtles can get out if caught (this is law in the US)
- 13. Join an Island Turtle Team
- 14. Support a Conservation Organization (like the South Carolina Aquarium)
- 15. Leave No Trace (be respectful of nature while you are enjoying it)

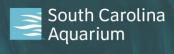
Procedure

Materials

- Intro Presentation
- <u>Sea Turtle Stranding Reports</u> (laminated)
- Sea Turtle Stranding Reports Answer Key
- Vis-à-vis markers (or markers if not laminated)

Procedure

- 1. Ask the students what it means when an animal strands. Can they remember hearing about strandings in the news? What kind of animals strand?
- 2. Start Intro Presentation by showing stranding pictures. Why do they think animals strand? Is it a normal behavior or abnormal behavior?
- 3. Explain to the students that sea turtles strand because something has happened to them. Briefly review the life cycle of a sea turtle on the presentation. Emphasize with the students when sea turtles should be seen on the beach (nesting females and hatchlings).
- 4. Ask them to brainstorm reasons why sea turtles might strand. Do you think they strand due to natural causes, human-induced



causes, or both? Go through the 10 primary reasons sea turtles strand from the presentation.

- 5. Inform the students that they are going to be analyzing stranding reports to determine why sea turtles stranded.
- 6. Have students get in pairs. Pass out all 6 stranding reports and ask them to analyze each report to determine why the sea turtle stranded. At the top of the report, they should put the reason for stranding and if it was human-induced or a natural cause. Inform them to circle "clues" in the stranding report that led them to their final decision. *Note: You may want to put the Primary Strandings Causes slide from the Intro Presentation up on the screen for them to reference.*
- 7. When the students are finished, go over the correct answers for each stranding case using the answer key. Ask the students to look at the stranded reports for the turtles that stranded for human-induced reasons. Could these strandings have been prevented? Is there anything they can do to minimize human impacts on sea turtles?

At-home Learning and Virtual Modifications

<u>At-home Learning:</u> Have students explore the following wakelet on sea turtle strandings: https://wke.lt/w/s/wNESdA
The wakelet contains the sea turtle stranding powerpoint, links to other stranding and sea turtle resources from NOAA, SC DNR, and others, and the stranding reports and stranding worksheet.

Sea Turtle Stranding Worksheet

<u>Virtual:</u> Use the following nearpod information to choose how to teach this activity. Activity will cover the major reasons why sea turtles strand and allow them to look at stranding reports to determine how the animal stranded. We have recorded narration on this nearpod which you can access by selecting play on each slide, if you are teaching through zoom you can bypass this and narrate as you see fit. The nearpod ends with a video about the work we do in our Sea Turtle Care Center.

Teacher led lesson without student interaction

Teacher led lesson with student interaction - directions

- 1. Create a free nearpod account (https://nearpod.com/)
- 2. Ask Aquarium to send you Sea Turtle Strandings nearpod link (email education@scaquarium.org)
- 3. After you receive Aquarium link, add lesson to your nearpod activities by clicking "Add to My Library"
- 4. Send to students using Live Participation
- 5. You'll be able to see their answers and interactions

Follow-up Questions

- How can people help reduce the number of sea turtle strandings?
- Would you want to work in the field of animal rescue?
- What type of schooling do you think you would need for a career in animal rescue?

<u>Assessment</u>

Give students the <u>Sea Turtle Stranding Assessment Worksheet</u> and have them describe why they strand, what causes sea turtle strandings, if a strand is natural or human-induced and how people can help prevent sea turtle strandings.

Scoring rubric out of 100 points



Sea Turtle Stranding Assessment Worksheet Answer Key

Each questions is worth 10 points. 10 questions totaling 100 points.

Cross-Curricular Extensions

STEM Extension

Design some sort of devise that would help a sea turtle and keep them from possible stranding. It could help them in anyway (nesting success, hatching success, pollution removal from the ocean,). Students should research all the dangers sea turtles face and then come up with some sort of devise that would help them. Students should share their designs with the class and then modify them per suggestions.

Resources

Teacher and Student Reference Books

Bolten, Alan B. and Blair E. Witherington. Loggerhead Sea Turtles. Smithsonian Institution, Washington, D.C., 2003.

Gulko, David and Karen Eckert. Sea Turtles: An Ecological Guide. Mutual Publishing, Hawaii, 2004.

Lutz, Peter L and John A. Musick. The Biology of Sea Turtles. CRC Press, Boca Raton, 1997.

Lutz, Peter L., John A. Musick and Jeanette Wyneken. The Biology of Sea Turtles, Volume II. CRC Press, Boca Raton, 2003.

Ruckdeschel, Carol and C. Robert Shoop. Sea Turtles of the Atlantic and Gulf Coasts of the United States. The University of Georgia Press, Georgia, 2006.

Safina, Carl. Voyage of the Turtles: In pursuit of the Earth's Last Dinosaur. Henery Holt and Company, 2007

Spotila, James R. Sea Turtles: A Complete Guide to Their Biology, Behavior and Conservation. Johns Hopkins University Press, 2004.

Witherington, Blair. Sea Turtles: An Extraordinary Natural history of Some Uncommon Turtles. Voyager Press, St. Paul, 2006.

Teacher and Student Reference Websites

Caribbean Conservation Corporation

http://www.cccturtle.org/seaturtleinformation.php

This site has many links to sea turtle information. You will be able to link to basic sea turtle biology about life history, species information, nesting and behavior as well as learn why sea turtles are important.

Defenders of Wildlife

http://www.defenders.org/wildlife and habitat/wildlife/sea turtles.php#

Good Site for information on sea turtle status on the Endanger Species List.

Marine Bio

http://marinebio.org/Oceans/Ocean-Resources.asp

Good site for understanding ocean resources.



National Oceanic and Atmospheric Association (NOAA)

http://www.nmfs.noaa.gov/pr/species/turtles/

This site is a great resource for basic sea turtles information, but has many links to more in depth information as well. You will be able to click on links to each sea turtles species and get details information as well as click to other resource websites.

http://graysreef.noaa.gov/tw/turtles.html

Life history and basic information of the five sea turtle species found on the east and gulf coasts of the United States.

Sea Turtle.org

http://www.seaturtle.org

This website has all sorts of information to look through and updates the records daily (nesting numbers, stranding numbers,...). It also gives you the needed information to report sick or dead sea turtles found as well as satellite tracking maps.

http://www.seaturtle.org/documents/ID sheet.pdf

Species dichotomous key pdf. Download this resource and it will show you how to identify each sea turtles species.

South Carolina Department of Resources (SCDNR)

http://www.dnr.sc.gov/seaturtle/outreach.htm

Good site for resources (curricula, field trip sites, links to other sea turtle sites and list of resource books).

http://www.dnr.sc.gov/marine/pub/seascience/pdf/seaturtle.pdf

Sea turtle life history and general facts as well as threats and conservation tips designed as a easy to print, pdf.

US Fish and Wildlife Service (USFWS)

http://www.fws.gov/northflorida/SeaTurtles/turtle-facts-index.htm

Information on each sea turtles species.

http://www.fws.gov/northflorida/SeaTurtles/20090700 You Can Help ST.pdf

Link to brochure on ways people can help protect sea turtles. Brochure can be printed and folded as tri-fold or you can contact the USFWS to send you some.

Online Curricula

SEA K-12 Lesson Plans

http://www.sea.edu/academics/k12.aspx

NOAA's Aquarius Lesson Plans

http://www.uncw.edu/aquarius/education/lessons.html

NOAA's Learning Ocean Science through Ocean Exploration Curriculum

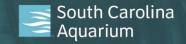
http://oceanexplorer.noaa.gov/edu/curriculum/welcome.html#curriculum

Project Oceanica Lessons

http://oceanica.cofc.edu/LoggerheadLessons/LoggerheadHome.htm

Project WILD

http://www.projectwild.org/resources.htm



Videos

Wildlife Survivors: A Tale of Two Turtles/Dolphins in Danger

National Geographic – Tales from the Wild: Cara the Sea Turtle

Nature - Voyage of the Lonely Turtles

The Sea Turtle: Threatened Vagabond of the Indian Ocean

Journey of the Loggerhead

http://www.envmedia.com/production/loggerhead/index.htm

Last Journey for the Leatherback http://vimeo.com/7782397

The Turtle Ladies of Charleston County

http://www.scetv.org/index.php/carolina_stories/show/the_turtle_ladies_of_charleston_county/